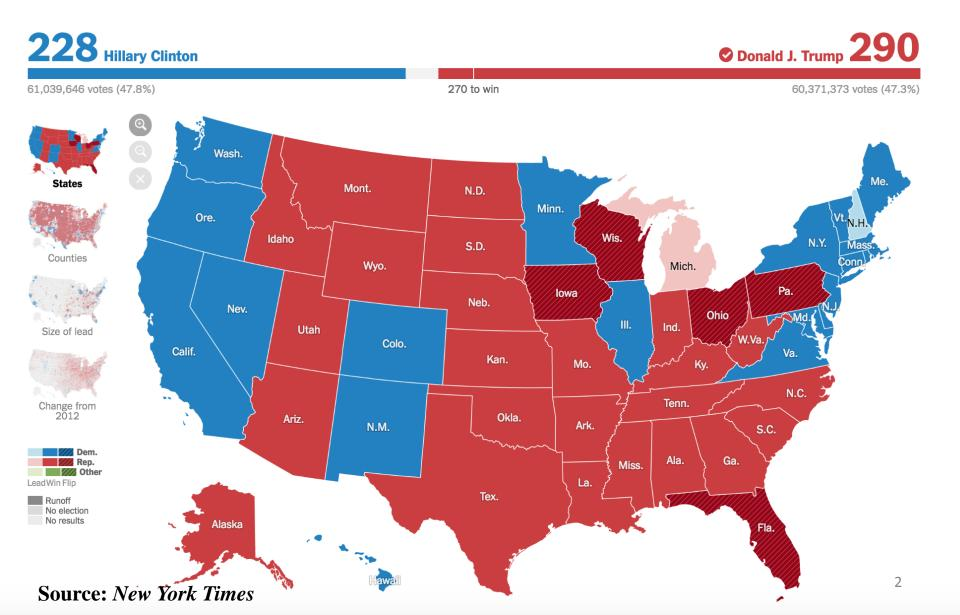


# Revisionism, Populism or Nationalism?: The Political Currents that Shape the U.S.-Japan Alliance

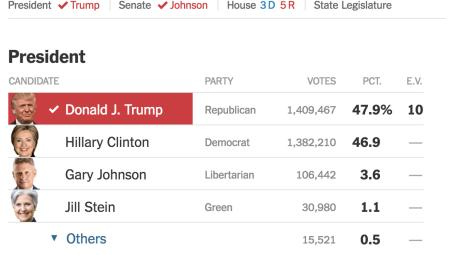
Sheila A. Smith
Senior Fellow for Japan Studies
Council on Foreign Relations

# U.S. Presidential Election 2016



# U.S. Presidential Election 2016

### Wisconsin Results



### Pennsylvania Results

President ✓ Trump   Senate ✓ Toomey   House 6 D 13 R   State Legislature   E					Bal
Presi	ident				
CANDIDA	TE	PARTY	VOTES	PCT.	E.V.
	✓ Donald J. Trump	Republican	2,912,941	48.8%	20
	Hillary Clinton	Democrat	2,844,705	47.6	_
73	Gary Johnson	Libertarian	142,653	2.4	_
3	Jill Stein	Green	48,912	0.8	
	Darrell Castle	Constitution	20,896	0.4	_

### Michigan Results

President Trump +0.3 House 5 D 9 R State Legislature

President			
CANDIDATE	PARTY	VOTES	PCT.
Donald J. Trump	Republican	2,279,210	47.6%
Hillary Clinton	Democrat	2,267,373	47.3
Gary Johnson	Libertarian	173,021	3.6
Jill Stein	Green	50,686	1.1
▼ Others		19,160	0.4

Source: New York Times

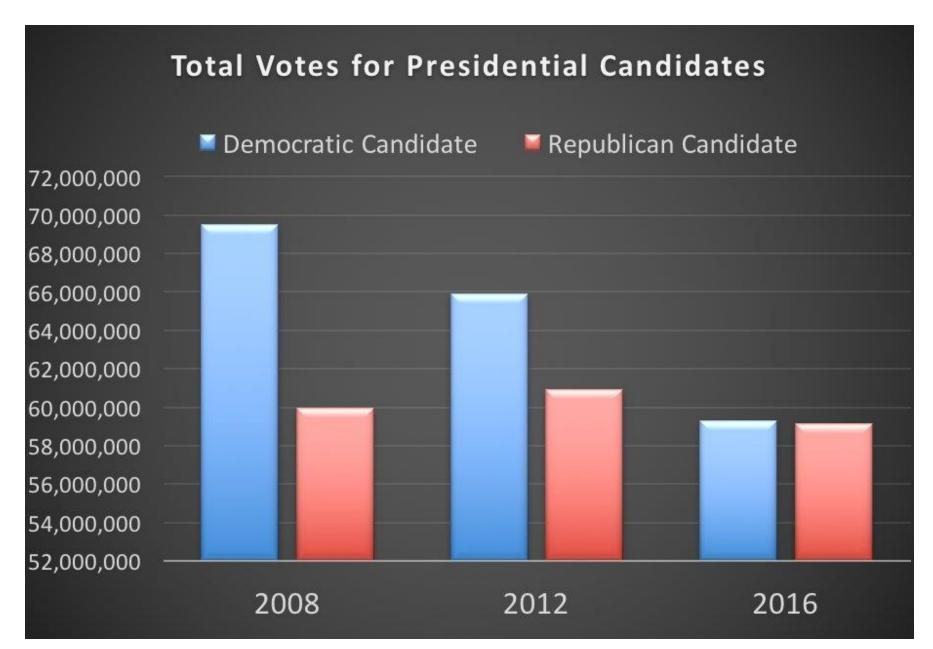
### The Electoral College advantage ebbs and flows

YEAR	NATIONAL POPULAR VOTE	TIPPING-POINT STATE(S)	TIPPING-POINT MARGIN	ELECTORAL COLLEGE EDGE
2016	D +1.8*	Pennsylvania	R +1.1	R +2.9
2012	D +3.9	Colorado	D +5.4	D +1.5
2008	D +7.3	Colorado	D +9.0	D +1.7
2004	R +2.5	Ohio	R +2.1	D +0.4
2000	D +0.5	Florida	R +0.0	R +0.5
1996	D +8.5	Pennsylvania	D +9.2	D +0.7
1992	D +5.6	Tennessee	D +4.7	R +0.9
1988	R +7.7	Michigan	R +7.9	R +0.2
1984	R +18.2	Michigan	R +19.0	R +0.8
1980	R +9.7	Illinois	R +7.9	D +1.8
1976	D +2.1	Wisconsin	D +1.7	R +0.4
1972	R +23.1	Maine and Ohio	R +22.3	D +0.8
1968	R +0.7	Illinois and Ohio	R +2.6	R +1.9
1964	D +22.6	Washington	D +24.6	D +2.0
1960	D +0.2	New Mexico and Missouri	D +0.6	D +0.4

Source: Nate Silver @NateSilver538

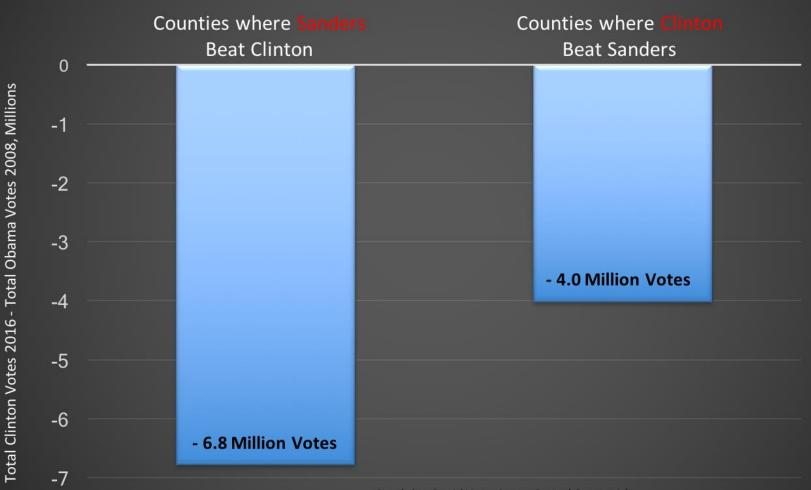
# Electoral Votes VS. Popular Votes

		Electoral Votes	Popular Votes	Popular Votes Percentage
2012	Barack Obama	332	65,915,795	51.06%
	Mitt Romney	206	60,933,504	47.20%
2008	Barack Obama	365	69,498,516	52.93%
	John McCain	173	59,948,323	45.65%
2004	George W. Bush	286	62,040,610	50.73%
	John Kerry	251	59,028,444	48.27%
2000	George W. Bush	271	50,456,002	47.87%
	Al Gore	266	50,999,897	48.38%
1996	Bill Clinton	379	47,402,357	49.24%
	Bob Dole	159	39,198,755	40.71%
1992	Bill Clinton	370	44,909,889	43.01%
	George H.W. Bush	168	39,104,545	37.45%



#### Total Drop in Democratic Votes, 2008 to 2016 Presidential Elections

Split by Counties where Bernie Sanders received more votes than Hillary Clinton in the 2016 Primaries



Graph by: David Yanagizawa-Drott (@yanagiz)
Election Data from: US Election Atlas, http://uselectionatlas.org.
2016 results are preliminary and appr. 12% of counties do not have complete data

# **Presidential Candidates on TPP**

## • Hillary Clinton

- \* As of today, I am not in favor of what I have learned about it...I don't believe it's going to meet the high bar I have set. (October 7, 2015)
- ❖ I oppose [TPP] now, I'll oppose it after the election, and I'll oppose it as president. (August 11, 2016)



# • Donald Trump

- \* The TPP is a horrible deal. It is a deal that is going to lead to nothing but trouble. It's a deal that was designed for China to come in, as they always do, through the back door and totally take advantage of everyone.

  (November 10, 2015)
- \* The Trans-Pacific Partnership is another disaster, done and pushed by special interests who want to rape our country. (June 28, 2016)

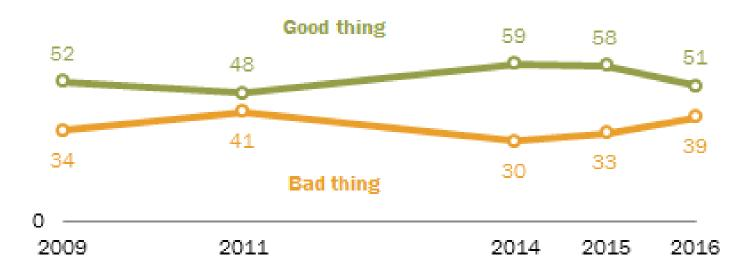


# U.S. Public Opinion on Free Trade(1) Pew Research

### Americans continue to favor free trade agreements

Free trade agreements between the U.S. and other countries have been a \_\_\_ for the United States

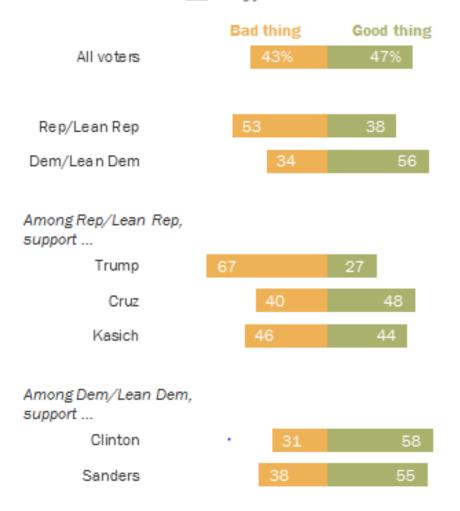
100 %



Source: Survey conducted March 17-27, 2016.

# Trump supporters view free trade agreements as bad thing for U.S.

Free trade agreements between the U.S. and other countries have been a\_\_\_ thing for the United States



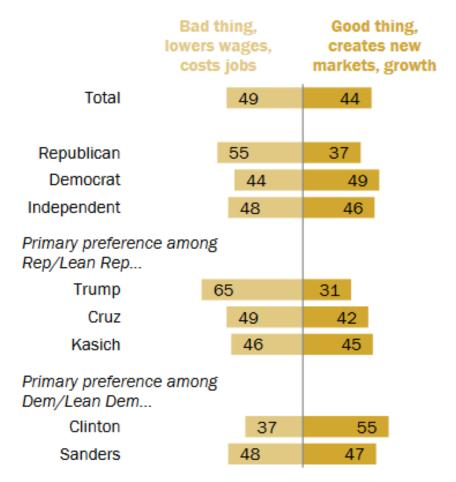
Note: Don't know responses not shown. Based on registered voters.

Source: Survey conducted March 17-27, 2016.

#### PEW RESEARCH CENTER

# Trump supporters most likely to view U.S. global economic ties negatively

% saying U.S. involvement in the global economy is ...



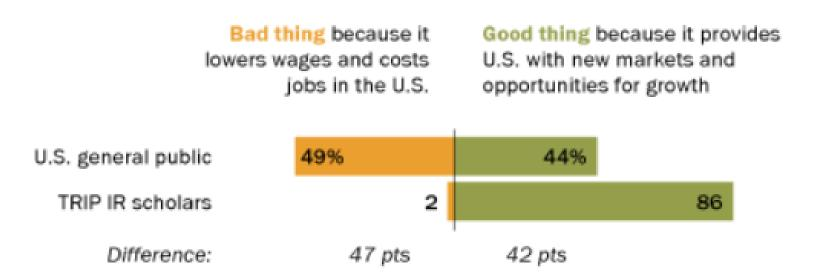
Note: Candidate supporters based on registered voters. Don't know responses not shown.

Source: Survey conducted April 12-19, 2016. Q40.

#### PEW RESEARCH CENTER

# Foreign policy scholars sharply more positive on U.S. involvement in global economy than general public

Which statement comes closer to your view about U.S. involvement in the global economy, even if neither is exactly right?

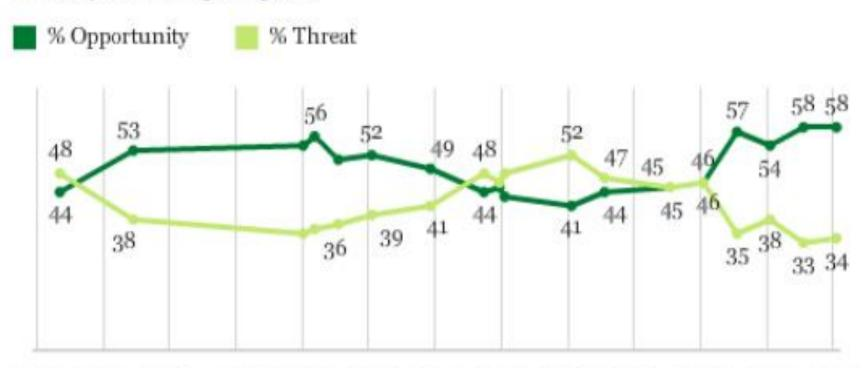


Source: U.S. general public survey conducted April 12-19, 2016 by Pew Research Center (n=2,008). IR scholars' snap poll produced by the Teaching, Research, and International Policy (TRIP) Project based at the College of William & Mary, fielded on Oct. 5, 2016 (n=747). See https://trip.wm.edu/charts for more details.

# (2) Gallup

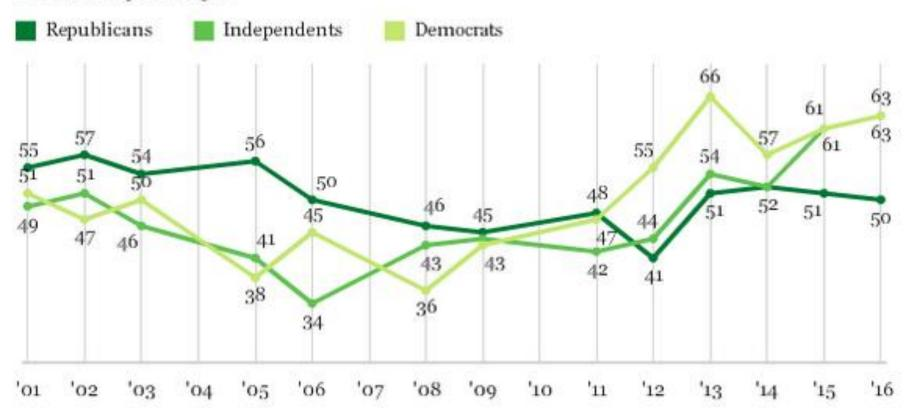
### What Americans Think Foreign Trade Means for the U.S.

What do you think foreign trade means for America? Do you see foreign trade more as -an opportunity for economic growth through increased U.S. exports or a threat to the
economy from foreign imports?

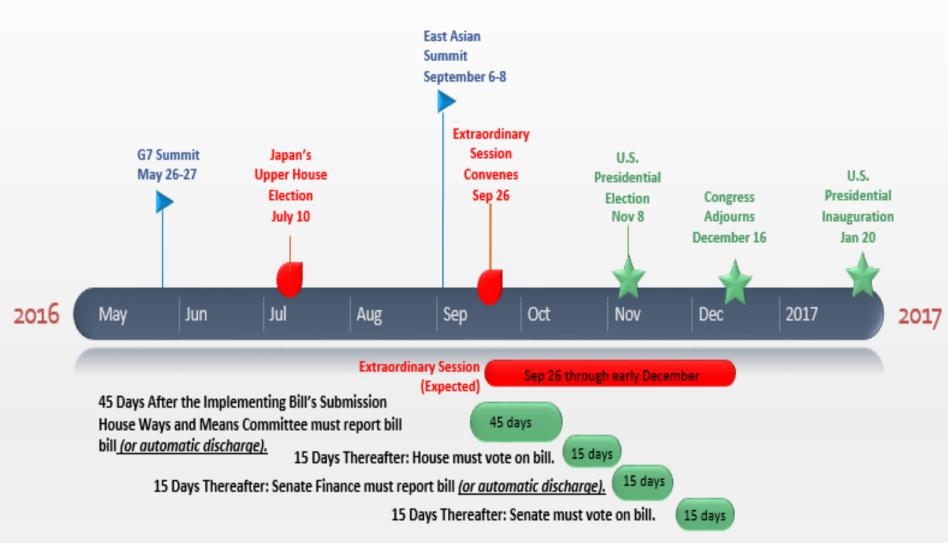


1992 1994 1996 1998 2000 2002 2004 2006 2008 2010 2012 2014 2016

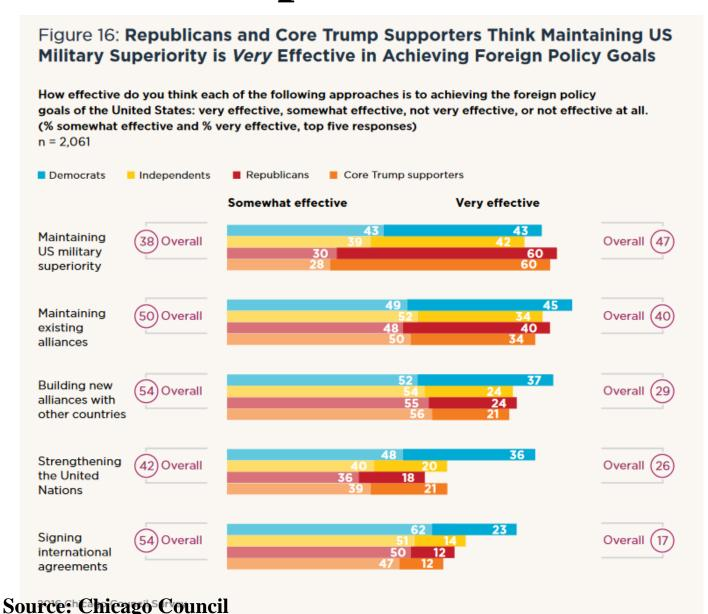
# View Foreign Trade Mainly as an Opportunity for the U.S. -- by Party ID Numbers in percentages



# **TPP Timeline**

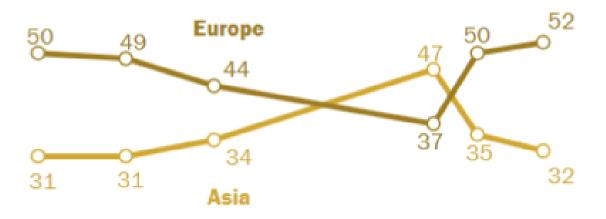


# U.S. Public Opinion on Alliances



# European ties viewed as more important than Asian ties

% saying ties to the nations of \_\_\_\_ are most important to the U.S. ...





Note: Volunteered "both" and don't know responses not shown. Source: Survey conducted April 12-19, 2016. Q30.

# Trump's Statements on Japan

### Japan's Nuclear Option:

"...we're basically protecting Japan...every time North Korea raises its head...And there'll be a point at which we're just not going to be able to do it anymore. Now, does that mean nuclear? It could mean nuclear. ...And, would I rather have North Korea have them with Japan sitting there having them also? You may very well be better off if that's the case." (Interview with *New York Times*, March 26, 2015)

### **Reciprocity:**

"...if we're attacked, they do not have to come to our defense, if they're attacked, we have to come totally to their defense. And that is a, that's a real problem."

-Interview with New York Times, March 26, 2015

Having been told Japan pays "50 percent of the cost" of basing U.S. troops in Japan, he asked "Why don't they pay 100 percent?" (A rally in Iowa, August 6, 2016)

### **Making Deals**:

Now, Hillary Clinton said: "I will never leave Japan. I will never leave Japan. Will never leave any of our ——" Well now, once you say that, guess what happens? What happens?...You can't negotiate. (Interview with *New York Times*, July 21, 2016)