The 5th ITD Global Conference

8A. Tax Administration at Lower Levels of Government



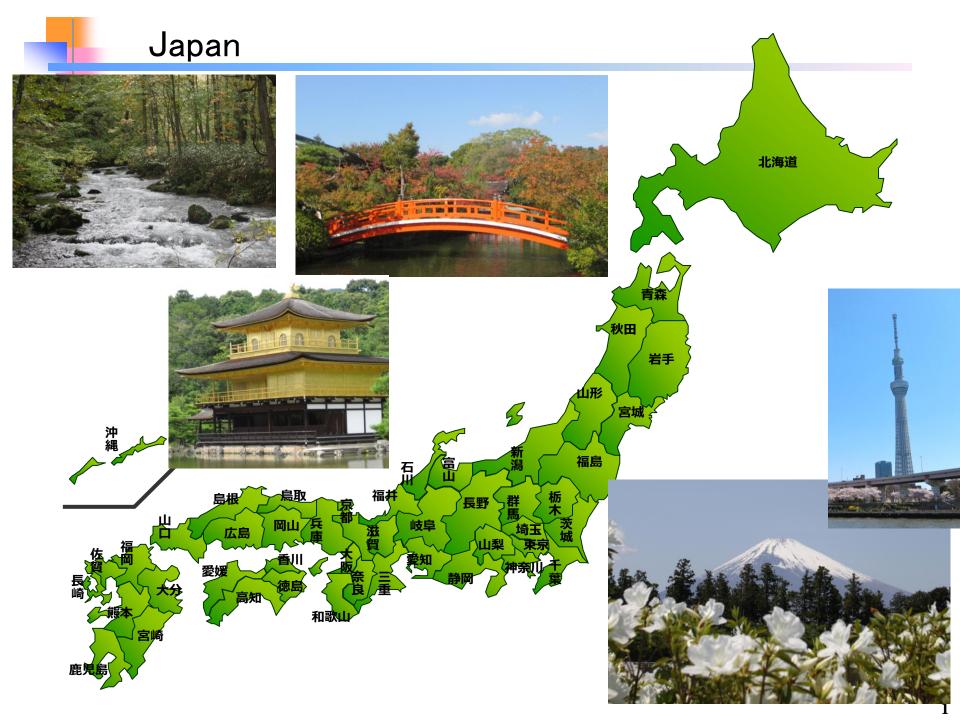
Megumi Kashiwagi

The Canon Institute for Global Studies

Tokyo, Japan

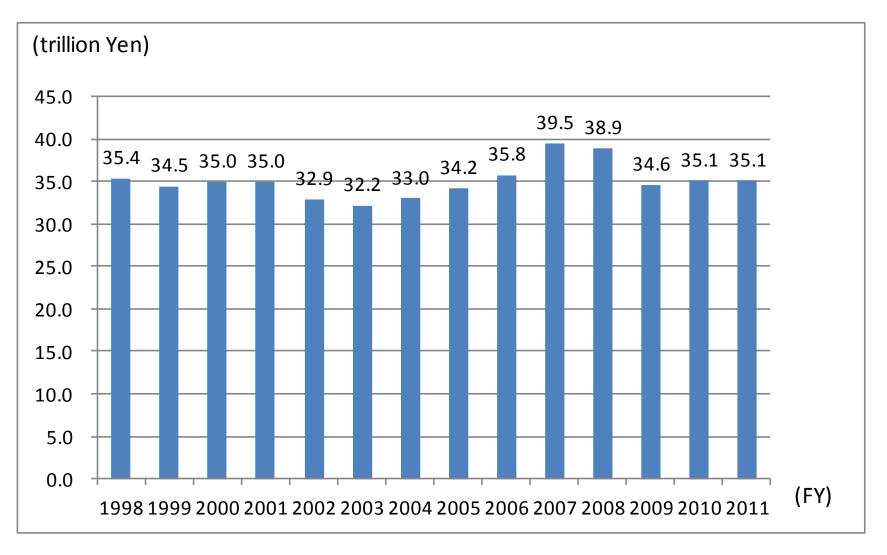
Kashiwagi.megumi@canon-igs.org







Tax Revenue of Local Governments





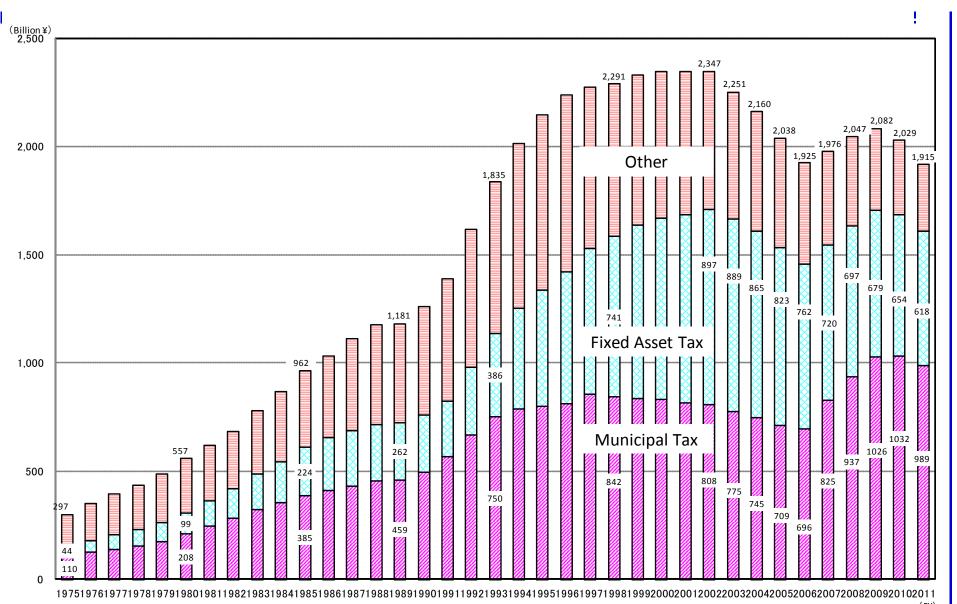
Tax Collection Rate of Local Governments



Note: Major Cities: Cities with over 0.5 million population.

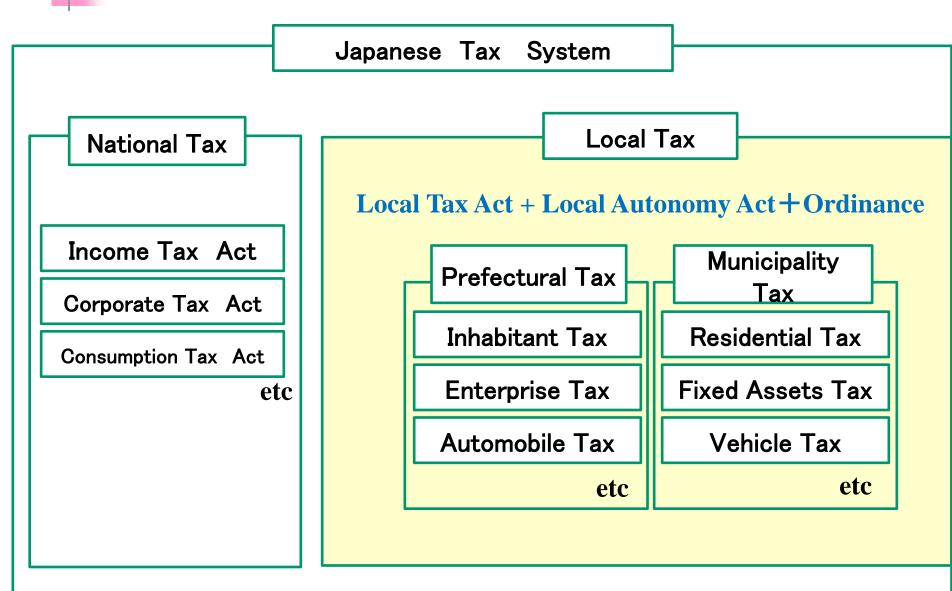


Levels of Unpaid Local Tax





Japanese Tax System

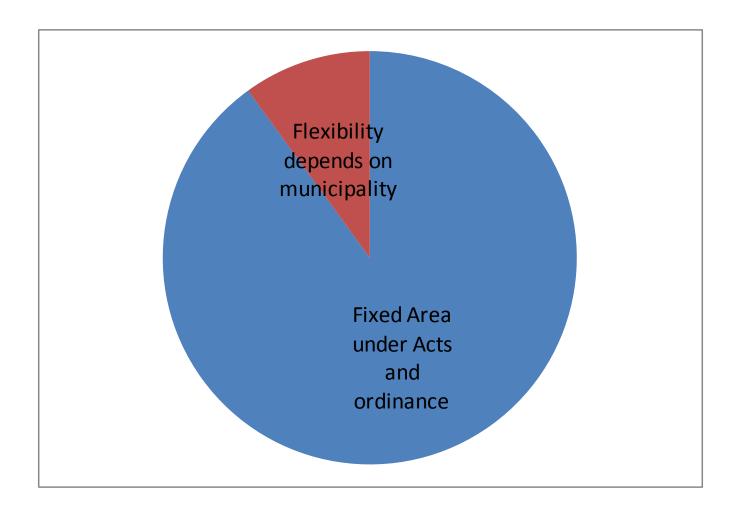




- No Leeway
- Revenue Sources (Tax Allocation System)
- Difference of Organization
- Decline in the Number of Civil Servants
- Lack of Unified Long-term Vision
- Difference of Coverage of Administrative Area



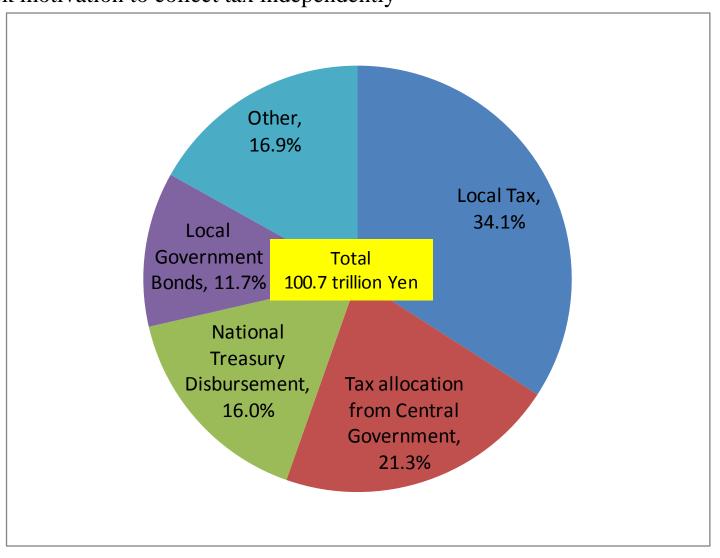
· No Leeway





• Revenue Sources (Tax Allocation System)

- → Yield in the gaps of local government finance.
- →Lack motivation to collect tax independently



- Difference of Organization

(Size, Tax Collection, Work Coverage, Relationship)



Tokyo Metropolitan Area

including 23 Special wards

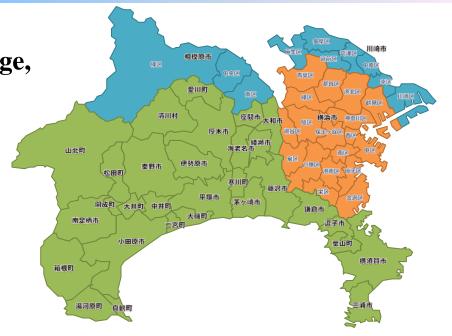
Population	13,222,760 (9,002,488)		
Size	2188.67km²		
GDP	¥91,139 billion		
Income per capita	¥ 4.3 million		

-Difference of Organization

(Size, Tax Collection, Work Coverage,

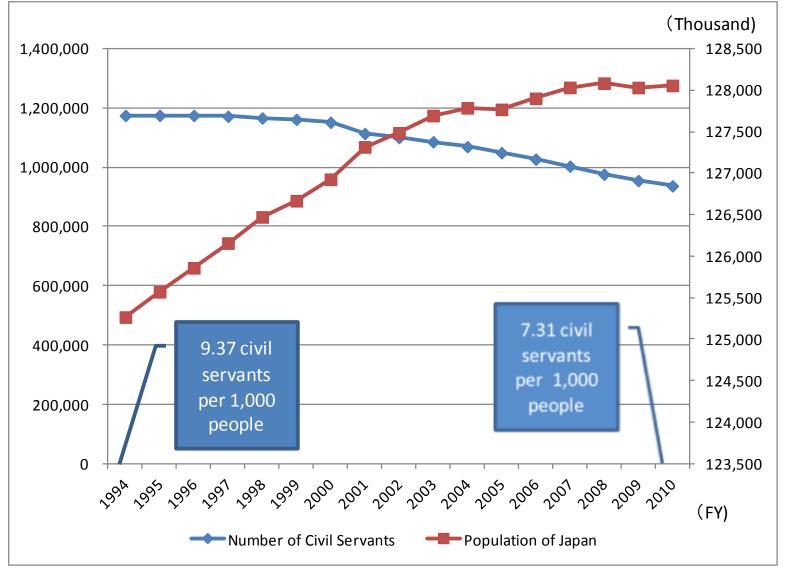
Relationship)

Kanagawa Prefecture Including 3 Independent cities



	Kanagawa	Yokohama	Kawasaki	Sagamihara
Population	9,081,742	3,703,998 (40.8%)	1,449,140 (16.0%)	720,570
Size	2,416 km²	435.17 km²	144 km²	328.83 km²
GDP	¥29,757 billion	¥ 12,601 billion (42.3%)	¥ 5,294 billion (16.9%)	
Income per capita	¥ 2.91 million	¥ 2.97 million	¥ 2.95 million	

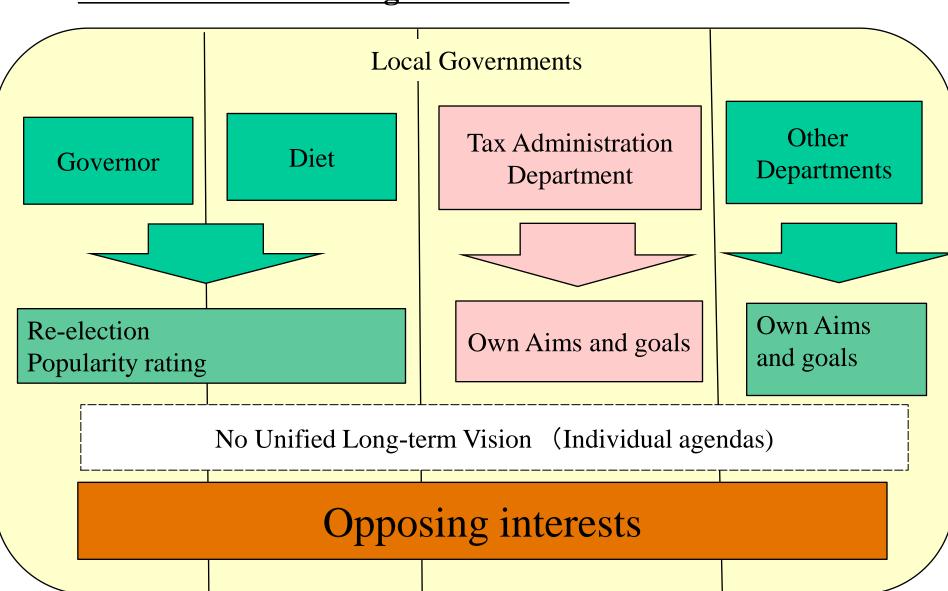
Decline in the Number of Civil Servants



Note: excluding teachers, Police officers, Firefighters



Lack of Unified Long-term Vision



12

Difference of Coverage of Administrative Area

(Between Central Government and Local Government) Ministry of Local Governments/Internal Affairs Revenue Resources **Local Government** Department Department Department of Construction of Education of Health Performance Ministry of Ministry of Ministry of Construction Education Health Education Health Construction

Competing Agendas



Gaps in Process of Tax Collection

	Telephone Notification	Telephone Notification at night and weekend	Personal Visit House Calls
A prefecture	0	0	0
B city	0	0	×
C city	0	As necessary	0
D city	×	×	×
E city	0	At night	Final stage





New Initiative of Administration

Outsourcing



- Integrated Tax and Fee Collection across Municipal (Claims under public and private law)
- Prefecture- municipality Integration
- Cross- municipality Collaboration
- Increase of Payment Methods: Credit Card, Convenience Stores, Internet Banking
- Integration of Information



Outsourcing

Outsourcing Item	Prefecture(47)	Municipality (1719)
Internet Auction	37	568
Telephone notification	13	152
Personal Visit	0	14
Printing of tax notices	47	1141
Mailing of tax notices	44	658
Printing of demand notices	45	542
Mailing of demand notices	42	189

<u>Issues</u>

- Security: Personal information protection
- Cost effectiveness
- Speed of response time
- Quality control
- Lack of outsourcing companies





Case study: Sakai-City

Rate of tax collection 92.5% (13th of 15 ordinance-designated cities)

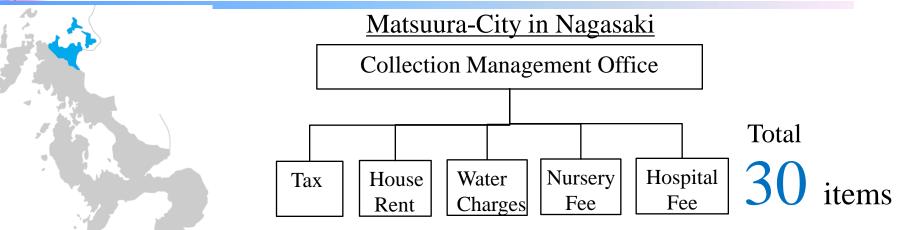
Sakai City outsourced the issuance of demand notices for nonpayers amounts less than 100,000 yen of municipal tax and fixed asset tax.

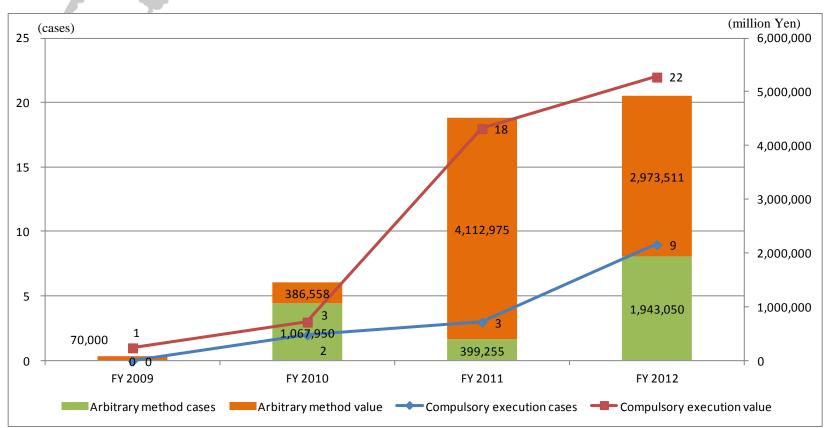
	Target	Outcome
Number of people	31,876	15,000
Amounts \Million	863	335

Cost: 16 million yen

Collection: 335 million yen (5 months)

Integrated tax and fee collection across the government







Prefecture -municipality integration

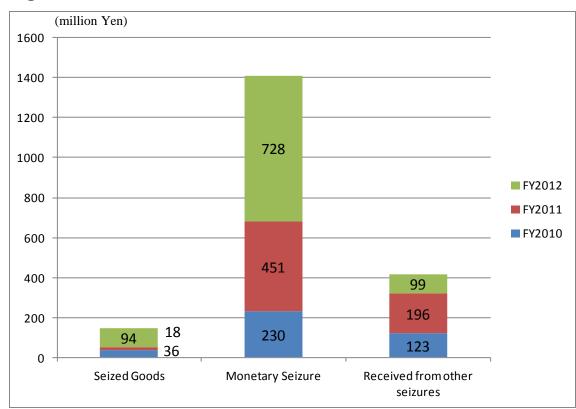
Kyoto Regional Tax Organization

Inter- city alliance Started January 2010 1 prefecture + 25 municipalities 217 staff Collection results for the Kyoto Regional Tax Organization (FY 2010-2012)

(million yen, %)

Fiscal year	Outstanding amount (a)	Collection amount (b)	Collection rate (b/a)	Arrears(a-b)
2010	29,319	10,207	34.8	19,112
2011	28,847	11,775	40.8	17,072
2012	27,198	11,752	43.2	15,446

• Revenue from coercive collection





Cross- municipality Collaboration

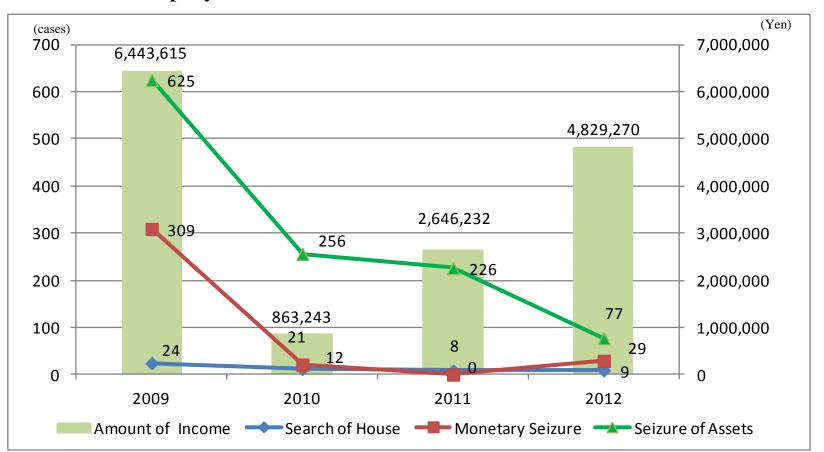
Case study: Mutual staff deployment scheme among neighboring towns

Towns of Kashima, Mifune, Kosa, Mashiki and Misato in Kumamoto Prefecture

Kashima office: 7 staff

Lack of staff, No budget, No office

→ Deployment on demand

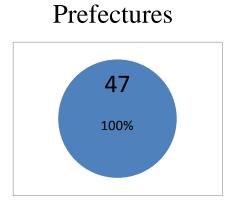


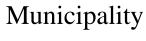


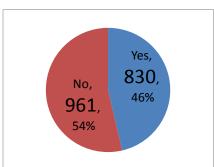
Increase of Payment Methods

Convenience Stores



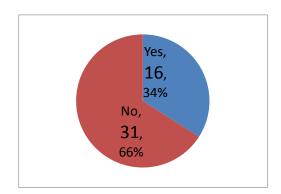


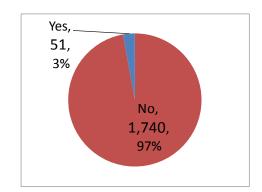




Credit Card

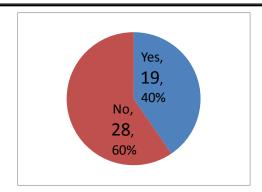


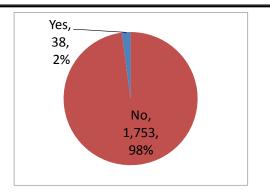




Internet Banking (Pay-easy)

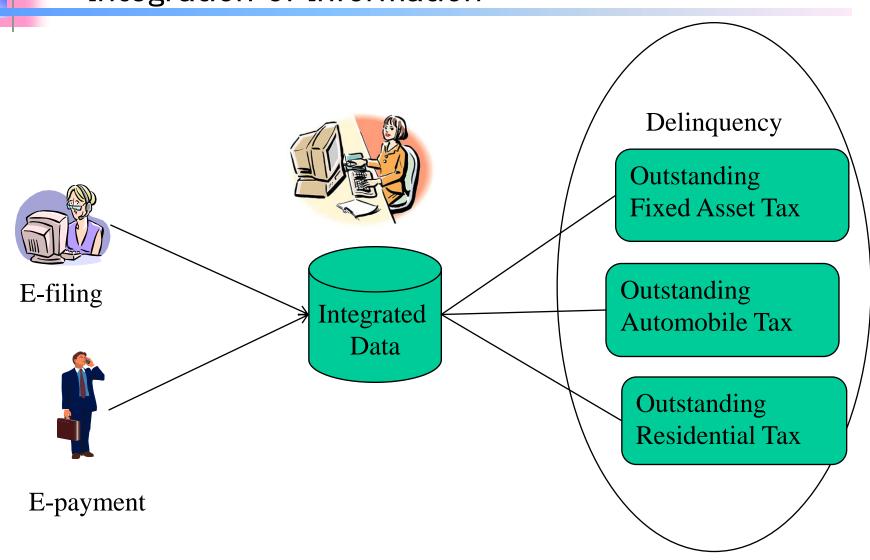








Integration of Information





Next challenge

How do we collect tax?

Taxation Environment

Challenges

Low-growth economy

Allocation of resources

Globalization

Redistribution

Internet Society

Decreasing a gap of burden

Exchanging opinions Sharing knowledge Making common policies





